Excerpt from the Proceedings of the 2012 COMSOL Conference in Milan

Pseudo-3D Multiphysics Simulation of a Hydride Vapor Phase Epitaxy Reactor


Matthias Hackert-Oschätzchen¹, Michael Penzel¹, Philipp Plänitz², Andreas Schubert^{1,3}

Hydride Vapor Phase Epitaxy of GaN

- Gallium nitride is the main material for the production of LED's and LD's e.g. for data storage by the blue laser diode
- Boule growing of GaN is a complicated technology
- HVPE is the most promising technology for GaN production

Model of Hydride Vapor Phase Epitaxy

- Coupled Simulation of Non-Isothermal Flow (nitf) and Transport of Diluted Species (chds)
- Velocity field of N_2 shows the the highest flow rates in the region



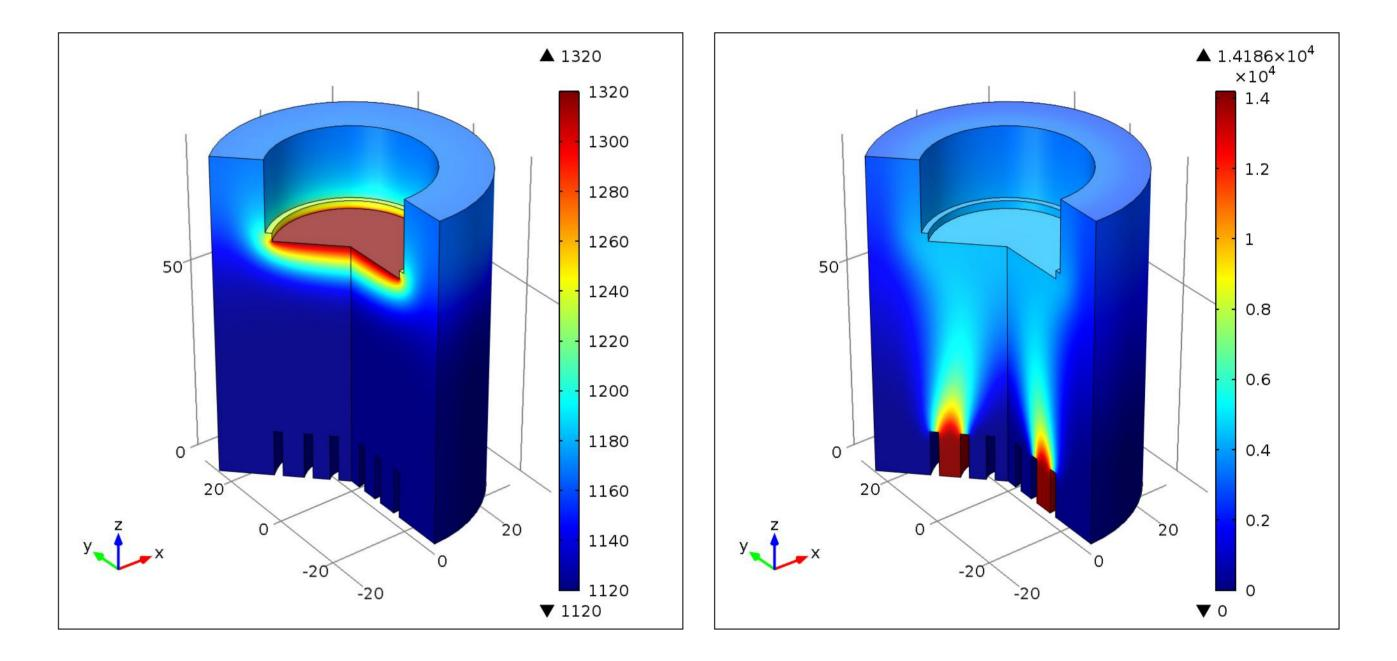
of the gas inlet nozzles (Fig. 1)

- Temperature field shows the coupling between velocity field and heat flux (Fig. 2)
- Concentration field of NH_3 illustrates increasing dispensation with increasing z-coordinate (**Fig. 3**)
- The model can be applied for a variation of several physical parameters and reactor geometry
- Temperature was found to be independent from reactor length whereas concentration fields are strongly influenced

Main Definitions

- Exploration of the structure of the FEM model (Fig. 4)
- Axisymmetric pseudo-3D model
- Laminar gas flow at the inlets
- Variation of concentration and speed at the inlets

Fig. 1 Sectional view of the velocity field of N_2 based on iso-surfaces [m/s]:



- Physical properties of the domain calculated by help of ideal gas law
- Compressible fluid flow is considered
- Gas inlets are defined as mass flow
- Gas outlets are defined as pressure-outlet
- Temperature at the substrate holder is 1320 K

Geometry and Mesh

- Geometry was derived from a commercial reactor (Fig. 6)
- Simulation area limited from nozzles to substrate holder
- Mesh consists of 31.369 mesh elements (Fig. 5)
- Surface layer mesh along the no-slip boundaries which consists of rectangle elements

Acknowledgements

Fig. 2: 3D iso-plot, temperature field [K]

Fig. 3: 3D iso-plot, concentration of NH₃ [mol/m³]

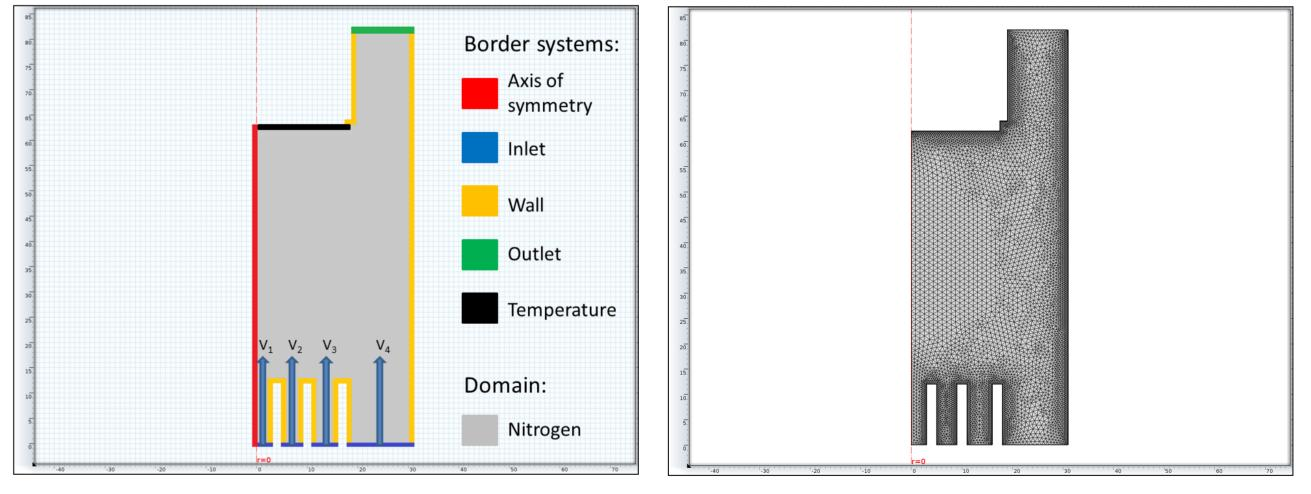
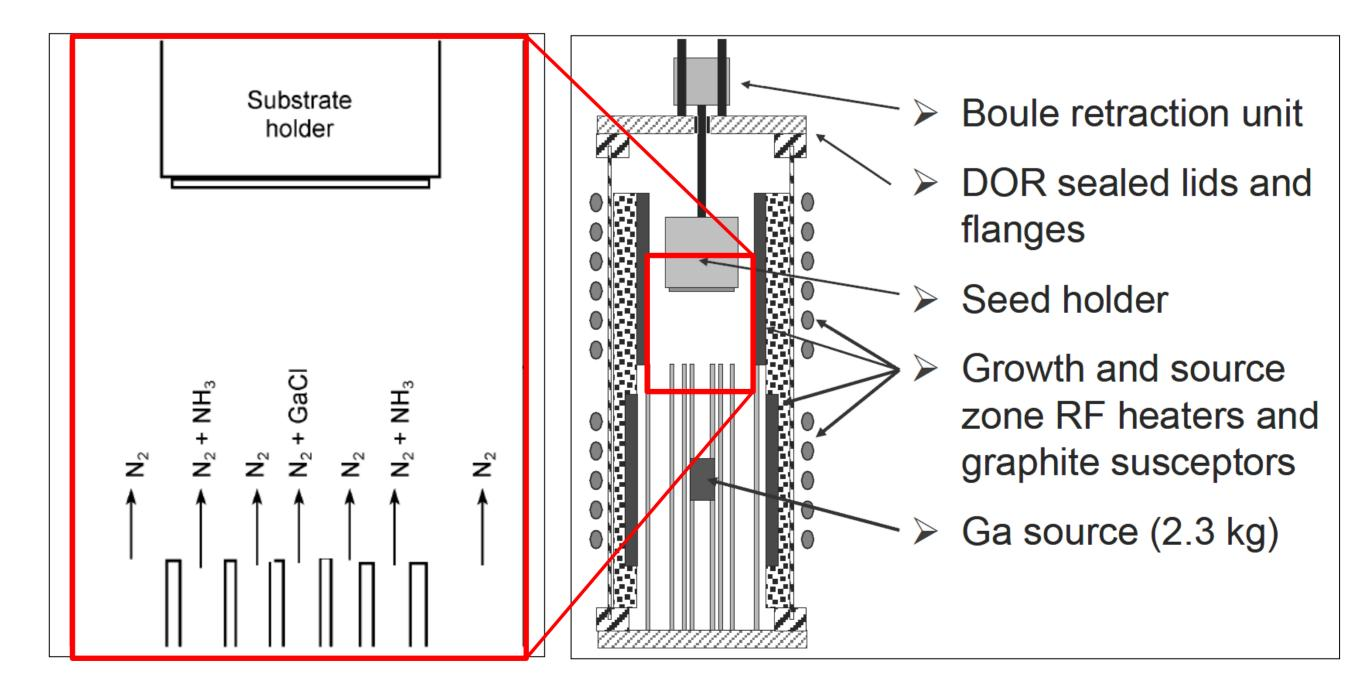


Fig. 4: Axis symmetric reactor model with color coded border systems and fluid

Fig. 5: Mesh of the model with 31.369 mesh elements



This project is funded by the European Union through the European Regional Development Fund (ERDF) and from state funds of the Free State of Saxony.



Fig. 6:Schematic cross section of the gas inlet nozzles with incoming species and the substrate holder of the observed vertical HVPE reactor from AIXTRON AG (Aachen ,Germany)



CHEMNITZ UNIVERSITY

OF TECHNOLOGY

TU Chemnitz Chair Micromanufacturing Technology Faculty of Mechanical Engineering Reichenhainer Straße 70 09107 Chemnitz, Germany



2 GWT-TUD GmbH Blasewitzer Str. 43 01307 Dresden, Germany



3 Fraunhofer IWU

IWU

Institute for Machine Tools and Forming Technology Reichenhainer Straße 88 09126 Chemnitz, Germany