

Ferrofluid Mixing in A Double-Layer Magnetic Micromixer

Ran Zhou

zhou970@pnw.edu

Assistant Professor, Department of Mechanical and Civil Engineering.

Purdue University Northwest, Hammond, IN, USA

1

2200 169th Street, Powers Building

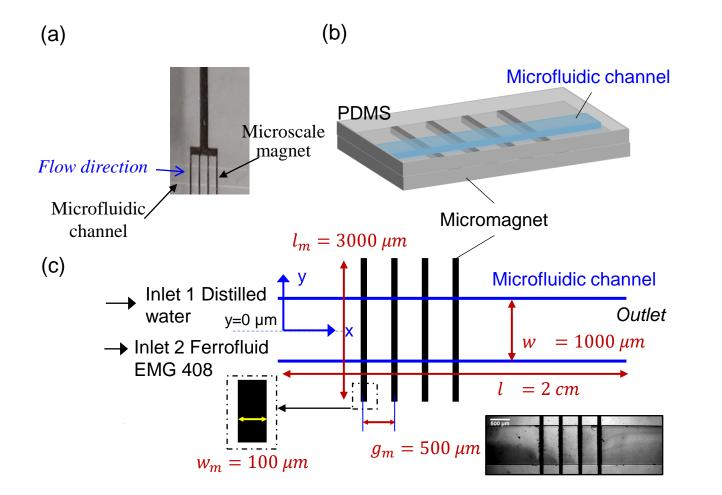
211K. Hammond, IN 46323-2094

COMSOL CONFERENCE 2020 NORTH AMERICA BACKGROUND AND INTRODUCTION

- Microfluidics-based mixing has been widely used in various areas such as chemical engineering, biomedical engineering and materials science.
- Ferrofluid has been widely used as carrier medium in biological micromixer due to its advances of compatibility with bio-samples.
- In this work, a magnetic micromixer with embedded microscale magnet was developed and the simulation of mixing performance and working mechanism were done by COMSOL Multiphysics.



COMSOL 2020 NORTH AMERICA Prototype and Geometry

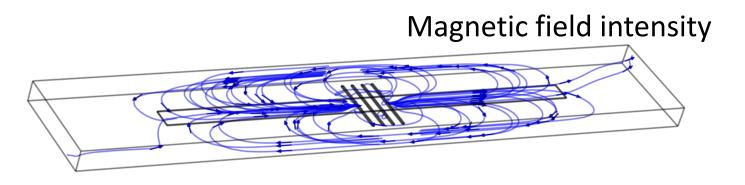


- $_{-}$ w_{c} and l_{c} are the width and length of the microfluidic channel
- $\alpha = 90^{\circ}$ is the angle between micromagnet and flow direction
- w_m is the width of the micromagnet
- g_m is the gap distance between each micromagnet
- t_m and t_c are the thickness of microfluidic channel and micromagnet.



COMSOL CONFERENCE 2020 NORTH AMERICA COMPUTATIONAL METHODS

- AC/DC Module
 - Magnetic Field



- Basic Multiphysics Module
 - Single Phase Flow
 - Diluted Species Transport



COMSOL CONFERENCE 2020 NORTH AMERICA GOVERNING EQUATIONS

Navier-Stokes equations

$$\rho \frac{\partial \boldsymbol{u}}{\partial t} + \rho(\boldsymbol{u} \cdot \nabla)\boldsymbol{u} = -\nabla p + \nabla \cdot \eta(\nabla \boldsymbol{u}) + \boldsymbol{f}_{\boldsymbol{m}}$$
$$\nabla \cdot \boldsymbol{u} = 0$$

where η denotes the dynamic viscosity, \boldsymbol{u} is the velocity (m/s), ρ equals the fluid density, p refers to the pressure, \boldsymbol{f}_m is the magnetic force acting on ferrofluid $\boldsymbol{f}_m = \mu_0 (\boldsymbol{M}_p \cdot \nabla) \boldsymbol{H}$.



COMSOL CONFERENCE 2020 NORTH AMERICA GOVERNING EQUATIONS

The mass flux is given by diffusion and convection, the resulting mass balance is

 $\nabla \cdot (-D\nabla c + c\boldsymbol{u}) = 0$

D denotes the denotes the diffusion coefficient and c gives the concentration

The concentration was calculated by Diluted Species Transport module. In our work, the concentration of ferrofluid at lower half was set as 1, and the upper half filled with pure water has the concentration as 0, so the B.C. was defined as

$$c_{inlet} = \begin{cases} 1, \ y < 0\\ 0, \ y \ge 0 \end{cases}$$

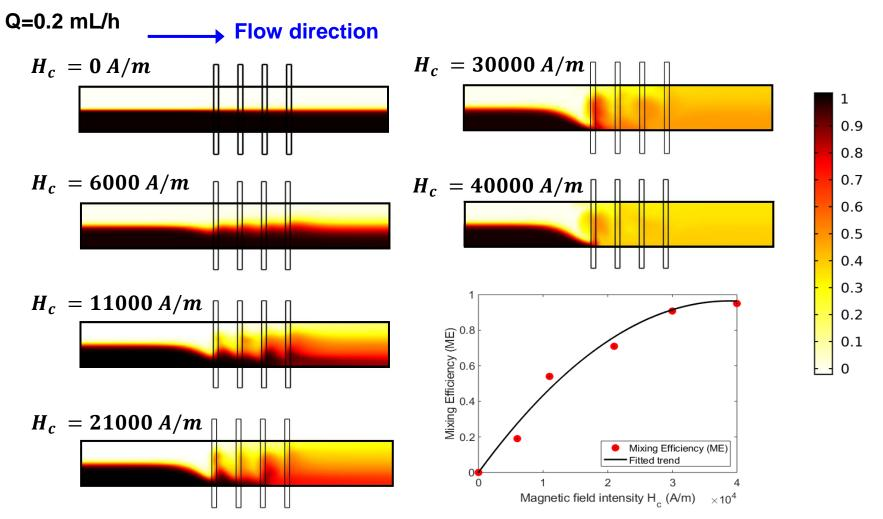


COMSOL 2020 NORTH AMERICA Parameters in Mixing Modeling

	Parameter	Symbol	Value
Micromagnet	Length	l_m	$1000~\mu m$
	Width	W_m	100 μm
	Depth	d_m	35 µm
Microfluidic	Length	l	2 <i>cm</i>
Channel	Width	W	$1000~\mu m$
	Thickness	d	35 µm
Original Ferrofluid	Density	$ ho_f$	$1.07 \times 10^3 \text{ kg/m}^3$
-	Saturation Magnetization	M _s	6.6 <i>mT</i>
	Magnetic Susceptibility	χ_f	0.5
-	Viscosity	η_f	$2 m Pa \cdot s$
-	diffusion coefficient	,	$3.6 e^{-14} m^2/s.$
Distilled Water	Density	ρ	$1 \times 10^3 \text{ kg/m}^3$
	Viscosity	η	$1 mPa \cdot s$

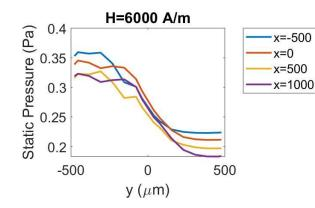


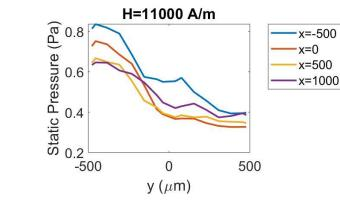
COMSOL 2020 NORTH AMERICA Effect of Magnetic Field Intensity

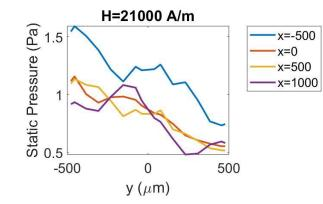


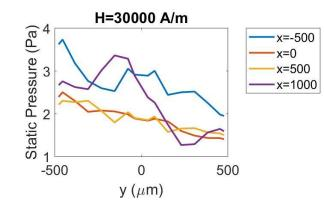
PURDUE UNIVERSIT

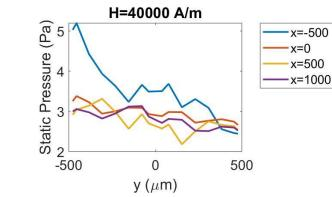
CONFERENCE 2020 NORTH AMERICA Pressure Distribution in Fluidic Channel

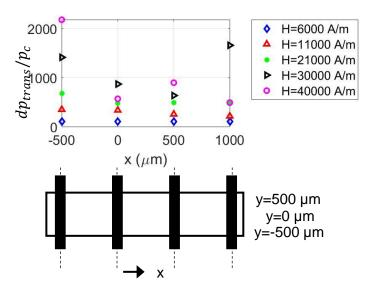












111



- The basic Multiphysics Module and AC/DC Module were applied in the modelling work using Navier-Stokes equation, convective diffusion equation and magnetic fields generated by the micromagnet.
- The conclusion of this work includes
 - ✓ the new design provides an efficient method for high-throughput ferrofluid mixing;
 - ✓ the increase of magnetic field intensity can accelerate the mixing performance of ferrofluid in microfluidic channel.





Thank you for watching!



9/30/2020